SET LAUFEN PRO S

Countertop basin 81396.5

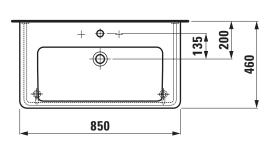


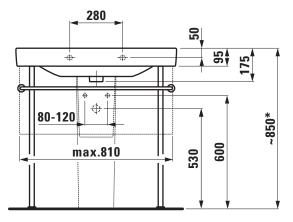
TECHNICAL DATA

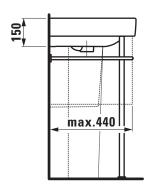
Order no.	81396.5
Certified to	EN 31
Dimensions	850 x 460 mm
Inside dimensions	
of the basin	670 x 285 mm
Specification	Charge 104 – 1 centre tap hole
Special specification	Charge 108 – 3 tap holes
	Charge 109 – without tap hole
	Charge 111 – 1 centre tap hole, without overflow
	Charge 112 - without tap holes, without overflow
	Charge 136 – 3 tap holes, distance 8 inches
	Charge 158 – 3 tap holes, without overflow
Weight	21,7 kg
Accessories excl.	Siphon cover, order no. 81996.3
	(3 tap holes not possible)
	Pedestal, order no. 81996.2
	Towel rack, order no. 38196.0.004.410.1

Mounting set M10 x 140 mm,
order no. 89988.2
see colour table
Т
FEN PRO S, sanitary ceramic
0 x 460 mm, angular
ow channel glazed
ssories: Surface refinement LCC (only white),
p holes, 1 tap hole without overflow, without tap
tap holes distance 8 inches, 3 tap holes without
, pedestal, towel rack, bathtubs, furniture

TECHNICAL DRAWINGS / S 1 : 20







* = Effective height must be fixed according to the height of the pedestal.

L众UFEN